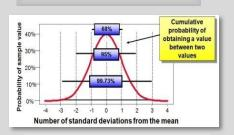
Statistics Day



Introduction to Statistics. Fact based decision making.



Data Collection

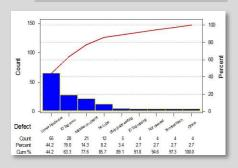


Interpret Data

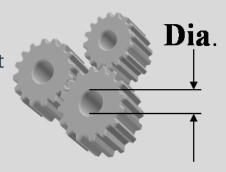
Agenda Highlights

Process Centering Process Spread Basic Statistics Causes of Variation Pareto **Control Charts Bell Curve** Attributes vs. Variables **Lunch Provided** Certificate of Attendance 1/3 of Six Sigma Yellow Belt

Pareto Analysis



Measurement **Variation**



Why Statistics?

Boost Capability More Profitability **Improved Capacity Simplified Processes** Better Employee Morale Increase Customer Satisfaction

Invest in Your Future



Who Should Attend?

Managers/Supervisors **Operators/Technicians** Engineers/Inspectors Suppliers/Customers

Invest in Your Team

Herb Robbins, Certified Master Black Belt HerbRobbins@Lean2020.com 860 912-5336 Annette Stout, MSW Black Belt AnnetteStout@Lean2020.com 706-313-5100

We have a Plan for Your Vision